# Jesus Ascends Into Heaven



Acts 1: 1-11

## WATCH THE VIDEO

#### STORY



https://www.youtube.com/watch?v=oH-N6Erg5Xw




#### Jesus Ascends bible craft

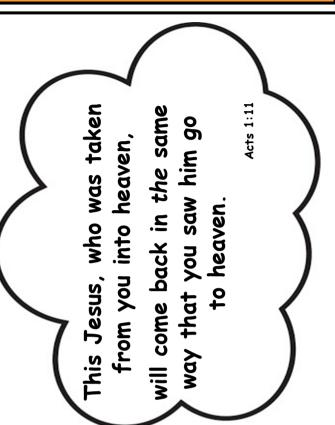
#### You will need:

One large plastic
blue cup or paper
cup painted or
coloured blue.



- \* 12" wool or string
- \* Cotton wool
- Printable Jesus (below) and memory verse (Acts 1:11)
- Safety scissors
- \* Tape and glue





#### Method:

- Glue small pieces of cotton wool to the outside of the blue cup so they look like fluffy clouds in the sky.
- Carefully poke a hole in the bottom of the blue cup (ask an adult to do this safely for you).
- 2. Insert wool or string through the hole in the bottom of the cup.
- 3. Cut out the Jesus figure and tape it to the bottom of the wool or string.
- 4. Cut out the memory verse cloud and tape it to the other end of the wool or string.
- 5. Now you can pull on the cloud verse and watch Jesus ascend into the sky up to heaven.

https://www.123homeschool4me.com/jesus-ascends-biblecraft-for-kids\_4/

# Up In a Cloud craft

#### You will need:

- \* Jesus and disciples figures (below)
- \* Cloud (below)
- \* Scissors
- \* Tape
- Wool or string (approximately 20 inches long)
- Hole-punch
- \* Cotton wool balls
- \* Glue
- \* Crayons

#### Method:

- 1. Ask an adult to help you cut out the large cloud, pictures of Jesus and his disciples.
- 2. Glue the disciples onto the hillside landscape picture on page 3.
- 3. Punch a hole in the centre top and bottom of the empty landscape scene on page 3
- 4. Thread the piece of wool or string through each hole. Tie off the ends of the wool or string in the back near to the top hole.
- 5. Tape Jesus to the piece of wool or string on the front.
- 6. Glue cotton wool onto the sky to look like the clouds.
- 7. Turn the cloud over and ask an adult to help you put glue on the right and left side of the large cloud. Attach it to your picture loosely across the wool or string so that it leaves a gap which allows for Jesus to easily be pulled up behind it.
- 8. You can then pull the wool or string in the back to move Jesus from standing on the ground with His disciples, to ascend up to heaven in a cloud.







## H is for Heaven

## You will need:

- \* Page 5 colouring sheet
- \* Blue pencils or blue paint
- \* White pencils or white crayons
- \* Cotton wool balls
- \* Glue

### Method:

- 1. Fill the "H" shape with glue
- Break off pieces of cotton wool and stick them on the glue to make a "H" shaped cloud
- 3. Colour or paint the rest of the page blue
- 4. Use white pencils or crayons to create wispy clouds

https://faithsprouts.blogspot.com/2015/04/a-home-in-heaven.html? showComment=1589989350058#c5193177708935075380

## The Ascension of Jesus

Jesus came back from the grave and spent 40 days with his beloved disciples. He taught his dear followers many things and told them that he would visit again.





He said, "Soon, you will be baptized with the Holy Spirit and receive the power of God. You will tell my story to the people in Jerusalem and to people all over the Earth."

Jesus blessed his disciples. Then as they looked at him Jesus became surrounded by


bright light. He was taken into the heavens, and he disappeared.

Two men appeared and told the disciples that Jesus was in heaven, but that one day he would come back the same way they saw him go into heaven.





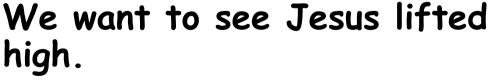
# H IS FOR HEAVEN



Jesus went up in the clouds. He is preparing a home for me in Heaven!

# Ways to tell your bible story:

- Take your toys such as Playmobil and Duplo into your garden and use them to act out the Ascension story.
- Dress up as the story characters and act out the story as you hear it. Your costume might be as simple as a veil made from towel or pillowcase that you place on your head with a man's tie for a headband.
- 3. Use a hand puppet or finger puppets to tell the story.
- Use a pen (make sure it is a washable ink pen) to draw a simple face on your fingers). Use this as a puppet to tell the story.



Click on the Youtube link below and join in the song and actions

https://www.youtube.com/watch?v=f-7P0GKSwZk&t=12s





Dear God,

Thank You for sending us Jesus. We know that He has risen from the dead and has returned to heaven.

Thank you that He will always love us and care for us.

Thank you for Jesus

Amen.

Ask an adult to help you join up the letters of the alphabet to see what you can create. Then colour your picture in.



# THINGS THAT GO UP IN THE SKY

(Tick any you have seen in the sky)

